INSTALLATION INSTRUCTIONS CORNER BRACKET

CATALOG NUMBER WA-CB

The corner brackets for extruded aluminum rail are highly versatile, designed to allow placement of a vertical leg or column inside or outside the corner, facing either left or right. Included are two clamp bars for horizontal rails and one clamp bar for vertical frame members. Clamp bars may be relocated or reversed to accommodate the various configurations shown below.

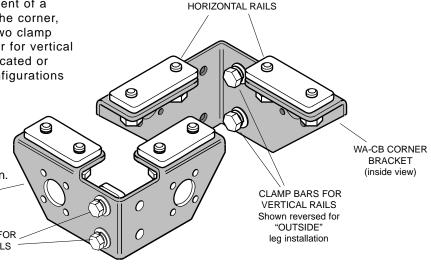
ASSEMBLY PROCEDURE: Slide track nuts into rail and position as shown in one of the illustrations below.

CAUTION:

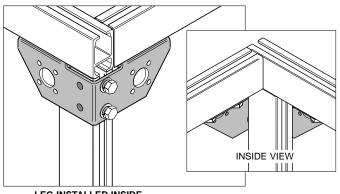
Securely tighten all track nuts following installation.

WA-CB CORNER **BRACKET** (outside view)

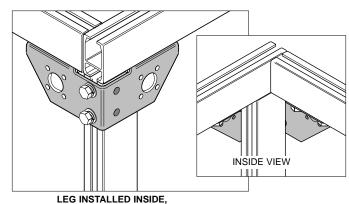
> CLAMP BARS FOR VERTICAL RAILS

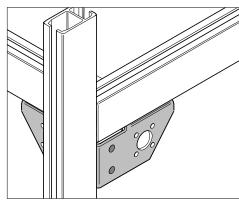


CLAMP BARS FOR

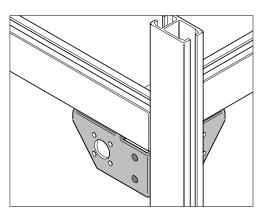


LEG INSTALLED INSIDE, **FACING LEFT**





LEG OR VERTICAL COLUMN INSTALLED OUTSIDE, FACING LEFT



FACING RIGHT

LEG OR VERTICAL COLUMN INSTALLED OUTSIDE, FACING RIGHT



P.O. Box 26 600 South Clark St. Mayville, WI 53050-0026 Phone: 920-387-5195