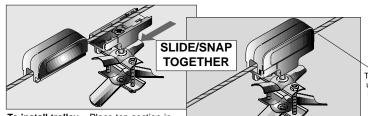


ASU ni betnin9

Workplace Solutions

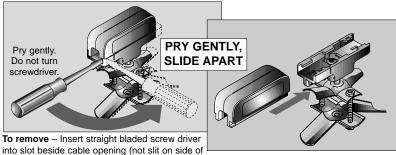
TROLLEY INSTALLATION •



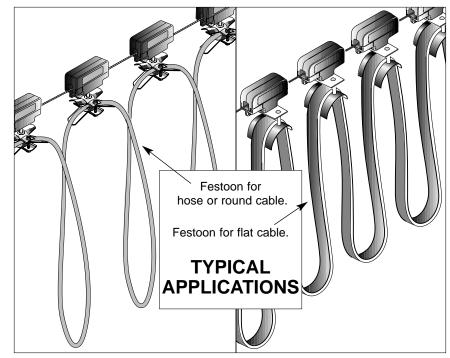
Trolleys fit wire rope up to and including 0.375"(9mm) O.D.

To install trolley - Place top section in position on wire rope. Slide sections together until they snap (lock) in place.

NOTE: Sections may be assembled in only one way. Slide "un-blocked" end into "un-blocked" end. Do not force.



trolley) and pry gently as shown above. Do not turn screwdriver. Slide Apart



HOBBERT P.O. Box 26 • 600 South Clark St. .D.O (mme)"8\£ u1df (For use on Wire Rope (mmč)"81\% mont For Flat Cable to 2.1" wide Festoon Trolley 80-LJJ # IPPOW **Contents: One model #FFT-08** Trolley for flat cable to 2.1" wide

Phone: 920-387-5195 Mayville, WI 53050

8 MODELS AVAILABLE

Quickly and easily provide festoon systems for multiple conductor flat cables.



#WRS-01 Trolley with tool hook connector



#WRS-02 Trolley with tool hook and hose

#FRT-04 Trolley for round cable or hose, 0.3" to 0.6" OD.

#FRT-24 #FRT-05 Trolley for Trolley for two round round cable cables or or hose, 0.6" hoses, 0.3" to 0.94" OD. to 0.6" OD.

#FRT-25 Trolley for Trolley for two round round cable cables or or hose, 0.95" to hoses, 0.6" to 0.94" OD. 1.25" OD.

#FRT-06

Products to make your workplace more efficient and safe. Ask for FREE CATALOG.